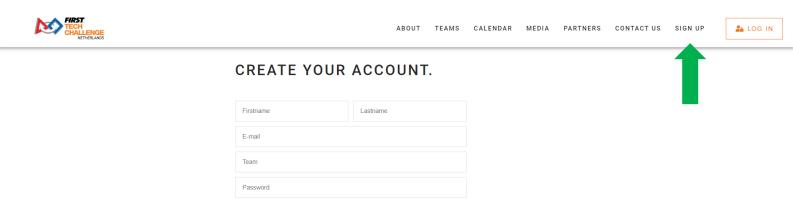


Event Registration and Payment Guide

Step 1:

Register yourself at the FTC Netherlands dashboard. You can create an account on our website or by the clicking <u>here</u>.



REGISTER

Already have an account? Sign in!

Confirm password





Step 2:

Once logged in follow the steps in the 'VERIFICATION PROCESS' tap, until all steps are fully completed. At every step the button within the 'VERIFICATION PROCESS' tap (*Green arrow*) will guide you in completing your outstanding tasks.

Note: Read all the provided information for each step carefully!



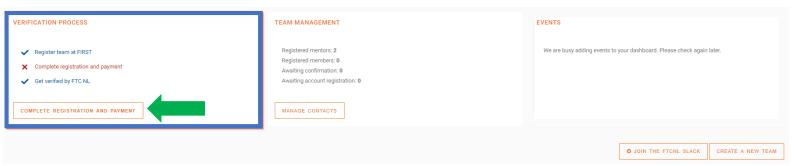


To completely sign up for the events of the 2019-2020 FTC Season. Steps 3-A and 3-B must be successfully completed.

Step 3-A:

Complete your season payment by clicking on the Complete Registration and Payment button. This will direct you to the payment page. Here you have the option to directly pay the season fee with **IDEAL** or by **invoice**.

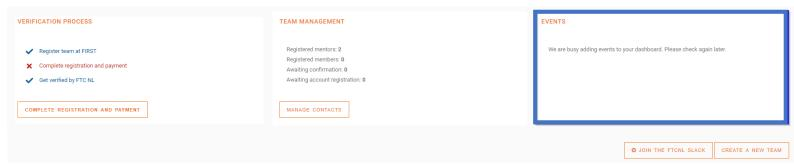
Note: If you choose to pay with invoice, please be aware the payment must be completed <u>before</u> the end of the registration period (23rd of September). A proof of payment is also sufficient and can be emailed to <u>info@ftcnetherlands.eu</u>



Step 3-B:

Monday the 16th of September the 'EVENTS' tab (Blue box) will show all the League Meet events you can sign up with. Teams must enter their preference ranked from 1 (Most preferred) to 4 (Least preferred).

Note: Event preferences must be submitted <u>before</u> the end of the registration period. (23rd of September)



If there are any important questions please feel free to contact: roel@ftcnetherlands.eu